
# **Paramus Public Schools**



Public Budget Hearing Presentation

April 30, 2018

www.paramus.k12.nj.us

### **Budget Overview**

- Maintains and enhances existing programs.
- Budgeted tax levy below the 2% tax cap.
- Provides for staffing levels that maintain the District's current class-size guidelines.
- Provides resources to support District and Board goals.
- Contains additional non-tax related revenues.
- Reflects cost saving and efficiency measures.

### **Budget Process**



6. Public hearing and final adoption in late April or early May.

1. September & October prepare budget development documents and distribute to Board & Administrators.



5. Tentative budget approval in March and sent to the county superintendent for approval.



PARAMUS
— Public Schools—



2. Administrators submit budget in November and hold budget review meetings in December.



4. January & February – State aid figures, and initial budget review with Finance Committee.



3. Review staffing requests and determine changes.

#### **Programs Enhancements**

#### **Instructional Program**

- Phase II of 1:1 Technology Initiative Middle Schools
- Hands-On Instructional Resources
- Online Text-Based Resources (new courses)
- Digital Resources
- Curriculum and Staff Development
- Structured Literacy Training Initiative, Grades 5 & 6
- Armed Security Guards
- Network Improvements

### **Staffing Enhancements**

#### **Instructional Program**

- Elementary Academic Interventionists (Federally Funded)
- Elementary Counselor
- Instructional Technology Coaches (Federally Funded)
- Middle School Literacy Specialist
- Middle School Instructional Coach (Federally Funded)
- Mental Health Clinical Services (Care Plus)
- Part-Time Support Staff

### **Advanced Placement Courses & Languages**

#### **Budget Maintains Current Offerings:**

#### 25 AP Courses

- Literature & Composition o Environmental Science
- Language & Composition
- US History I
- US History II
- European History
- Psychology
- US Government & Politics
- Physics I
- Physics II
- Physics C
- Biology
- Chemistry
- Computer Science A

- Calculus AB
- Calculus BC
- Statistics
- Spanish Language & Culture
- German Language & Culture
- Italian Language & Culture
- Macro/Microeconomics
- Studio Art
- Art History
- Photography Music Theory

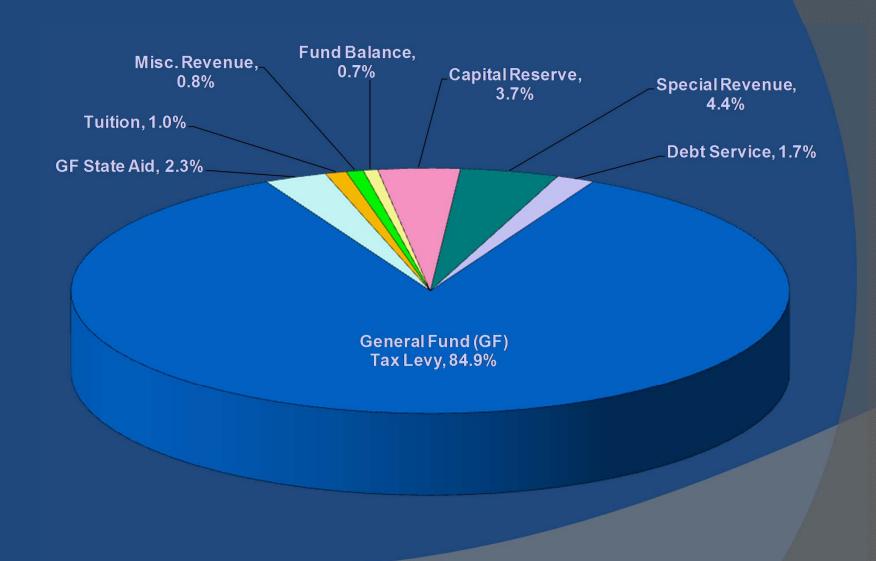
### New High School Course Offerings

- o Chemistry Grade 10 (General Level)
- o Introduction to Marketing
- o Other Courses Through Educere

### <u>Infrastructure Projects</u>

- Midland Security Vestibule
- High School & Memorial Roof Replacements
- High School Bathroom Renovations
- West Brook Gym HVAC & A/C Upgrade
- Ridge Ranch Classroom & Media Center Flooring
- East Brook LED Retrofit
- East Brook Basketball & Parking Lot Expansion
- Memorial, Parkway, ECC Site Work
- School Bus Replacements

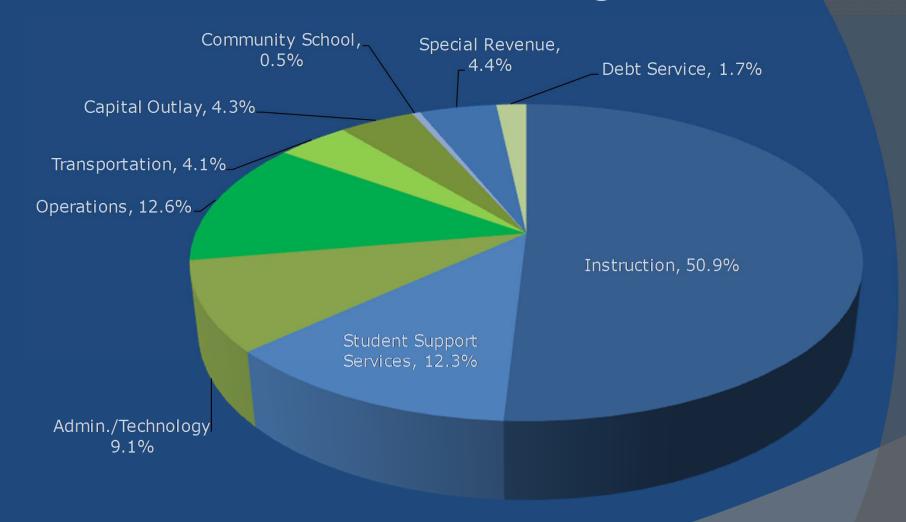
## 2018-2019 Revenue Budget, \$92,294,682



### **General Fund State Aid**

School Year	Amount		Year over Year Change	
2018-2019	\$	2,542,374	\$	337,407
2017-2018	\$	2,204,967	\$	156,506
2016-2017	\$	2,048,461	\$	47,475
2015-2016	\$	2,000,986	\$	-
2014-2015	\$	2,000,986	\$	76,360
2013-2014	\$	1,924,626	\$	1
2012-2013	\$	1,924,625	\$	496,356
2011-2012	\$	1,428,269	\$	1,420,390
2010-2011	\$	7,879	\$	(2,687,690)
2009-2010	\$	2,695,569	\$	(1,055,963)
2008-2009	\$	3,751,532	\$	60,190

### 2018-2019 Appropriations Budget, \$92,294,682



Taxpayers Guide to Spending – www.state.nj.us/education/guide/

# **Budget Comparison**

	2016-17	2017-18	2018-19	17-18 vs 18-19	
Fund	Actual	Adjusted	Proposed	\$ Diff	% Diff
General	78,605,346	86,936,678	86,609,000	(327,678)	-0.38%
Special					
Revenue	4,342,535	4,895,805	4,098,000	(797,805)	-16.30%
Debt Service	1,577,482	1,532,482	1,587,682	55,200	3.60%
Total	84,525,363	93,364,965	92,294,682	(1,070,283)	-1.15%
Less: Non-Tax					
Levy Revenues	7,634,212	15,138,601	12,900,127	(2,238,474)	-14.79%
Total School					
Tax Levy	76,891,151	78,226,364	79,394,555	1,168,191	1.49%
Tax Impact	\$ 53.00	\$ 53.50	\$ 76.00		

### Tax Impact

Rate & Impact	Proposed, 1.58%		
FY19 Rate per \$100 of Valuation:	0.980		
Increase over FY18 Rate of 0.965:	0.0152		
100,000 Assessed Value	\$ 15.20		

Assessed Value	Tax 2017-18	Tax 2018-19	Dollar Difference
\$ 300,000	\$ 2,894.10	\$ 2,939.70	\$ 45.60
\$ 500,000	\$ 4,823.50	\$ 4,899.50	\$ 76.00
\$ 700,000	\$ 6,752.90	\$ 6,859.30	\$ 106.40

### Cost Controls & Revenue Enhancements

- ✓ Bond Refinancing & Debt Reduction
- ✓ SDA Grants for Capital Projects
- Energy & Phone Audits
- ✓ New Phone System to Eliminate Land Lines
- Energy Efficiency & Conservation Projects
- Cooperative Purchasing Programs
- Joint Insurance Fund
- Statewide Consortium to Purchase Internet Bandwidth
- ✓ E-Rate Grant for Network & Internet Expansion
- ✓ Use of Technology to Reduce Paper & Postage
- ✓ Increased Facility Rentals
- Energy Curtailment Program



# **Questions & Comments**

www.paramus.k12.nj.us